






FRAMELESS SERIES



- Pre-fabricated stainless steel square posts fully engineered for interior and exterior applications.
- Material is SS316 for satin and SS304 for black powder coated.
- Provides 36" high railings for stair and landing and 42" high option for landing.
- Fully welded end caps provide an open and frameless look for unobstructed view.
- Fully welded **4"** solid cast stainless steel base plates with flat push-fit base plate covers.
- Large square glass clips secured by M8 x 20 stainless steel fasteners through flow-drilled and tapped holes to the posts included.
- Suitable for 10-12mm glass.

Expanding our pre-fabricated posts family, Elite Frameless is fully engineered and designed for indoor and outdoor projects.

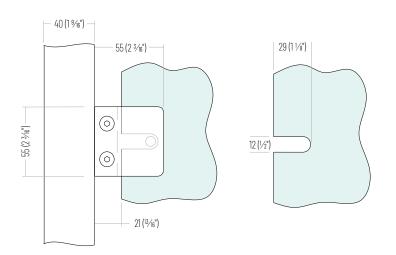
Available in Satin and Black, Elite Frameless offers you a sleek, contemporary look while opening up the space in your surroundings.

Available in 36" and 42" heights with options to transition from one height to the other.


#	PRODUCT CODE	DESCRIPTION
1	SSPEFT36SBE	Stair Bottom End Post 36"
2	SSPEFT36SL	Stair Line Post 36"
3	SSPEFT36LNL	Landing Line Post 36"
4	SSPEFT36LNE	Landing End Post 36"
5	SSPEFT36LNC	Landing Corner Post 36"
6	SSPEFT36T42	Transition Line Post From 36" To 42"
7	SSPEFT36TL	Transition Left Post From 36" To 42"
8	SSPEFT36TR	Transition Right Post From 36" To 42"
9	SSPEFT42LNL	Landing Line Post 42"
10	SSPEFT42LNE	Landing End Post 42"
11	SSPEFT42LNC	Landing Corner Post 42"

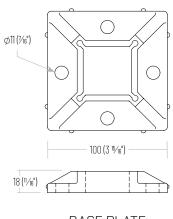
## **GLASS CLIPS**

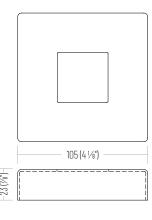




## BASE PLATE & COVER

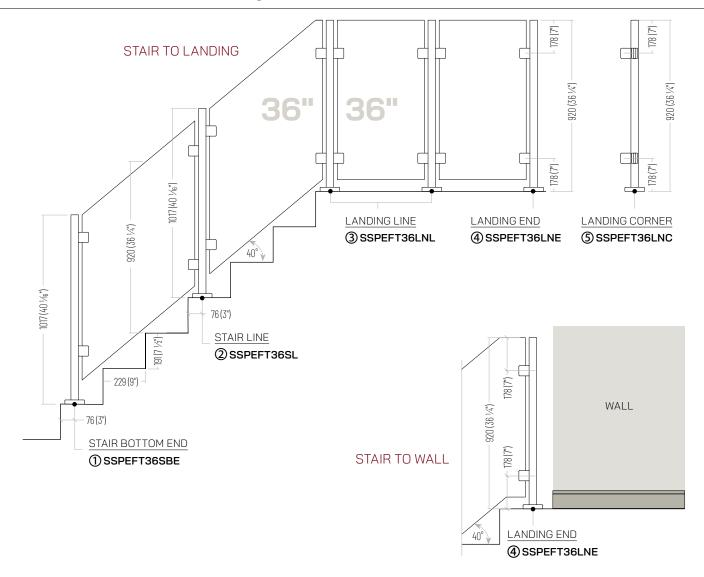


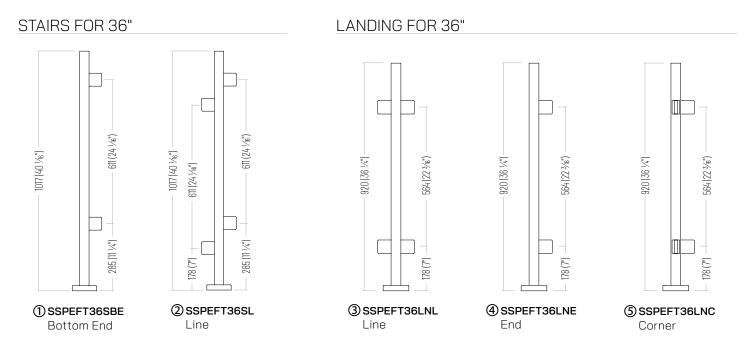




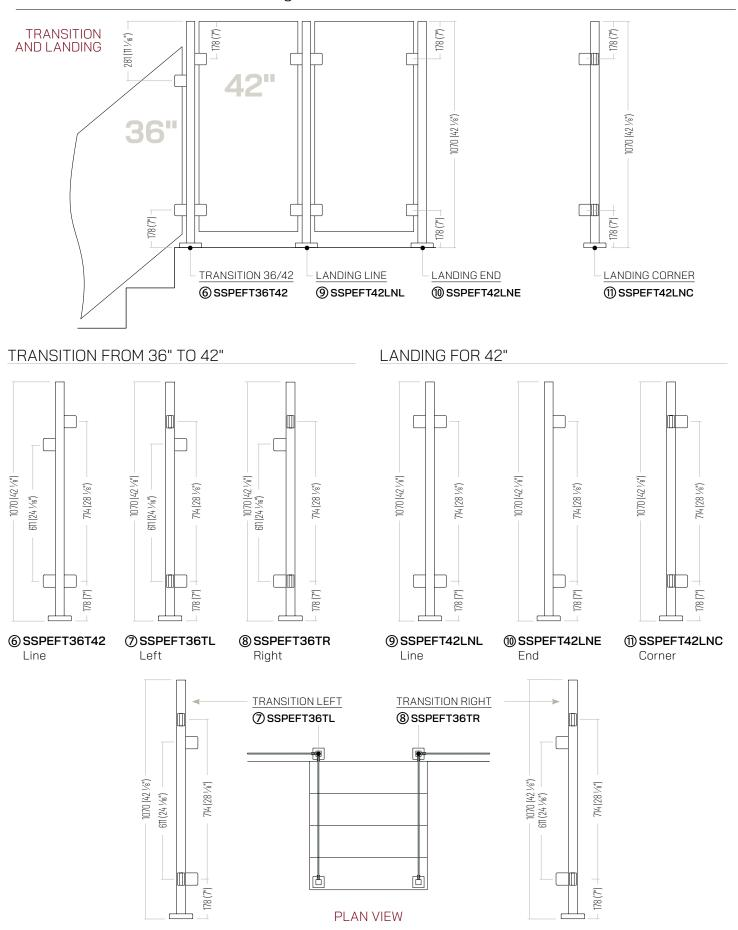
BASE PLATE

PLATE COVER





**DISCLAIMER:** Configurations show the positions and sizes of posts only and do not include the placement of a handrail. For stairs, a handrail is required to comply with code. Please consult with local authorities to adhere to requirements.





## FRAMELESS SERIES





## richelieuglazingsupplies.com